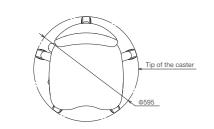
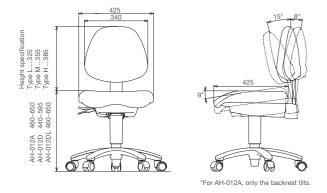
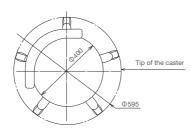
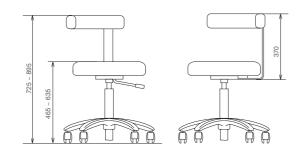
## EURUS STOOL



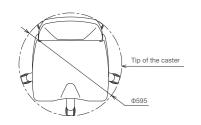


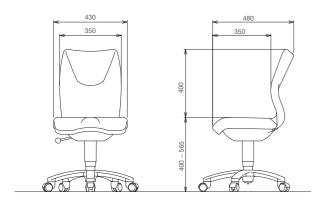
## DH-007N





## HANCHE STOOL







TAKARA BELMONT CORPORATION 2-1-1, HIGASHISHINSAIBASHI, CHUO-KU, OSAKA, 542-0083, JAPAN +81-6-6213-5945

The specifications and colors are subject to change without notice.

REF D-190 2407 GBPR





Unit : mm



# Comfort

Meets the needs of various treatment styles and supports healthy posture.



## Doctor stool **EURUS STOOL**

- Seat height and tilt adjustment by gas cylinder.
- Bucket-shaped seat and backrest help treatment process over a long period.
- Tilt functions for backrest and seat are available. (Backrest and seat tilt separately.)
- Three casters with brakes prevent unexpected move.

#### [SPECIFICATIONS]

Model	AH-012D/AH-012DL
Weight	12 kg
Initial height/stroke	AH-012D 440/155 mm
	AH-012DL 460/190 mm
Tilt control of the seat and backrest	Manual operation



### Backrest height choice

The height of backrest can be selected from 3 positions, 30 mm difference between each position, to support your healthy posture.



#### Casters with brakes

Brakes are available for 3 of the 5 casters to prevent the stool from moving unexpectedly when no load applied, which allows the doctor sit on the stool safely. When you sit on, the brakes will be unlocked. When you stand up, the brakes will be locked.



## Assistant stool **EURUS STOOL**

- Seat height and tilt adjustment by gas cylinder.
- Bucket-shaped seat and backrest help treatment process over a long period.
- Tilt function for backrest is available.
- Three casters with brakes prevent unexpected move.

#### [SPECIFICATIONS]

Model	AH-012A
Weight	.12 kg
Initial height/stroke	. 460/190 mm
Tilt control of the backrest	Manual operation



## Tilt control

The seat and backrest tilt separately to maintain the ergonomic sitting posture. Seat tilt can be adjusted from horizontal to 9-degrees forward, sitting in ideal position to minimize pressure on thigh and support posture. (\*no seat tilt control is available for AH-012A)



## Doctor stool HANCHE STOOL

- Seat height adjustment by gas cylinder.
- Stool with high support performance reduces the doctor's burden during long treatment periods. - The three-dimensional structure of the seat
- stabilizes the seating position and prevents the buttocks from sliding down.
- Combines cushions of two different softnesses to reduce pressure on the thighs.

#### [SPECIFICATIONS]

ModelAd	Q-010D
Weight10	) kg
Initial height/stroke40	00/165 mm

#### Color variations

The colors come in four themes: warm, cool, earth and vitamin. Any choices from these leather colors should match the interior appointments of your clinic.

#### [ES leather]



#### [CN leather]\*Only for Two-tone color of HANCHE STOOL

Pearl Beige/CN21 Pearl Silver/CN22 Titanium Silver/CN23



## Assistant stool DH-007N

- Seat height adjustment by gas cylinder. - Smooth and light touch operation for seat height adjustment by hand lever. - Simple and easy mechanism makes added flexibility possible.

- As an option, the foot ring provides a comfortable place to rest your feet.



with foot ring

#### [SPECIFICATIONS]

Model	.DH-007N
Weight	. 10 kg
Initial height/stroke	.465/170 mm
Armrest/backrest rotation	.360° by Manual operation



#### [Luxury]

